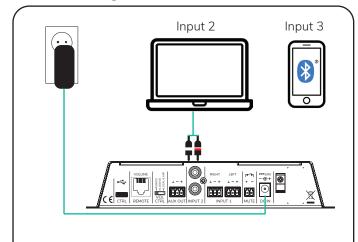


# **TUBE Quick Guide**

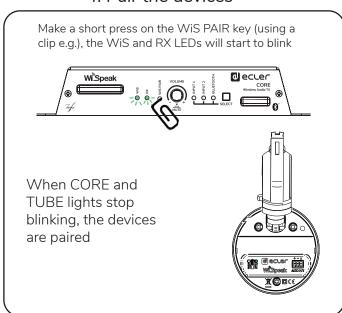


# 1. Plug in CORE transmitter

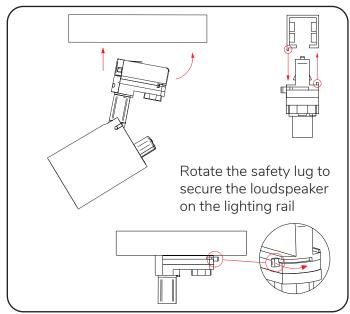


Connect the transmitter DC adapter to the electrical outlet and use one of the 3 available audio inputs to connect the music source

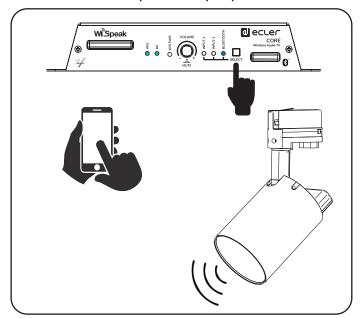
### 4. Pair the devices



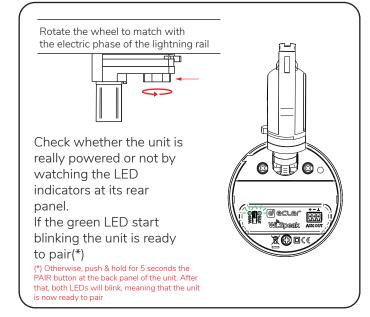
# 2. Insert TUBE in the lighting rail



# 5. Select the input and play the music!



#### 3. Power ON TUBE



# WiSpeak grip



Use WiSpeak grip app for set up and control functions



